# 🏵 VAISALA

# HMT100 Series Humidity and Temperature Transmitter for Demanding HVAC Applications



HMT100 remote probe and wall mount models.

The Vaisala HUMICAP<sup>\*</sup> Humidity and Temperature Transmitter Series HMT100 are designed for humidity and temperature monitoring in demanding environments.

Typical applications include stability rooms, HVAC, livestock farms, greenhouses, indoor swimming pools, and outdoor applications.

### Performance

HMT100 incorporates Vaisala HUMICAP\* technology that measures relative humidity accurately and reliably. Vaisala HUMICAP\* is also resistant to dust and most chemicals. Vaisala has 30 years of experience in industrial humidity measurement.

# **Available options**

The new HMT100 is available as a wall mount or remote probe model with an optional display. For high temperature applications or where space is limited, the remote probe is ideal.

You can order HMT100 with a configuration that best suits your

needs. HMT100 can show relative humidity only, dewpoint only, or relative humidity and temperature, or dewpoint and temperature. The transmitter is available with one or two analog output channels depending on the selected parameters.

### Interchangeable probe

The remote probe comes with a cable for which there are three options in length: 3 m, 5 m, or 10 m.

The probes are interchangeable and when changing them, the transmitter requires no calibration or adjustment, saving both time and costs.

# Installation kits

HMT100 can also be installed outdoors using the kit especially designed for it or directly into an air conditioning channel using the duct installation kit.

# **Annual calibration**

Calibration is recommended typically at an interval of one year using either the Vaisala HUMICAP<sup>®</sup>

# Features/Benefits

- Full 0 ... 100 %RH measurement
- Two-wire loop-powered or three-wire voltage output configurations
- Fixed and remote probe models
- Display available
- Relative humidity, dewpoint, temperature outputs
- Vaisala HUMICAP® sensor
- Interchangeable probe module for minimal maintenance downtime
- Different output scalings
- Compatible with hand-held HM70 and HMI41 for one-point calibration
- IP65 (NEMA 4) housing
- NIST traceable (certificate included)

Hand-held Humidity and Temperature Meter HM70 or the Vaisala HUMICAP<sup>®</sup> Humidity Indicator HMI41.

The accuracy of the instrument can also be checked using the Vaisala Humidity Calibrator HMK15, which is based on saturated salt solutions.



The Vaisala HUMICAP<sup>®</sup> Humidity and Temperature Transmitter Series HMT100 measure relative humidity or dewpoint, and temperature accurately in humid and wet environments.

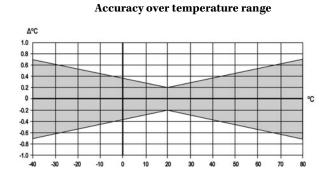
# **Technical Data**

#### Performance

<b>Relative humidity</b> Measurement range	0 100 %RH	
Accuracy against factory standards including non-linearity,		
hysteresis, and repeatability		
at +15 +25 °C	±1.7 %RH (0 90 %RH)	
	±2.5 %RH (90 100 %RH)	
at ±0 °C +40 °C	±(1.7+0.015 reading) %RH	
at -40 ±0 °C, +40 +80 °C	±(2.0+0.025 reading) %RH	
Factory calibration uncertainty	±1.0 %RH (0 15 %RH)	
at +20 °C (+68 °F)	±1.5 %RH (15 78 %RH	
Response time (90 %) at 20 °C in	8 s with plastic grid	
stillair	20 s with membrane filter	
	40 s with sintered filter	
Humidity sensor	Vaisala HUMICAP <sup>®</sup> 180	
Tommonotuno		

#### Temperature

Measurement range	-40 +80 °C (-40 176 °F)
Accuracy at +20 °C (+68 °F)	±0.2 °C (±0.36 °F)



Temperature sensor	Pt1000 IEC 751 1/3 class B
Dewpoint temperature (calculated)	
Measuring range	-20 +80 °C (-4 +176 °F)

## **Operating Environment**

Operating temperature range transmitter body, no display transmitter body, with display	-40 +60 °C (-40 +140 °F) -30 +60 °C (-22 +140 °F)
sensor head (remote probe only) Storage temperature range Electromagnetic compatibility	-40 +80 °C (-40 +176 °F) -40 +60 °C (-40 +140 °F) EN61326-1:1197+Am1:1998; + Am2:2001 Generic Environment

#### Inputs and Outputs

Two-wire output signal external loop load

Voltage output signals

current consumption,

supply voltage

35 VDC/24 VAC

external load

# $\begin{array}{c} 4 \dots 20 \text{ mA} \\ 10 \dots 35 \text{ VDC} (\text{R}_{\text{L}} = 0 \text{ ohms}) \\ 20 \dots 35 \text{ VDC} (\text{R}_{\text{L}} = 500 \text{ ohms}) \end{array}$

0 ... 1 V, 0 ... 5 V, 0 ... 10 V (0 ... X V see order form) 10 ... 35 VDC/24 VAC

 $\begin{array}{c} max.\,12\ mA\\ R_{_L}\,min.\,10\ k\Omega \end{array}$ 

#### **Mechanics**

Material	
Housing	ABS/PC plastic
Probe	chrome coated aluminum
Mounting plate GM45160	ABS plastic
Housing classification	IP65 (NEMA 4)
Sensor protection	
Plastic grid	DRW010522
Plastic grid with membrane	DRW010525
filter	
Sintered stainless steel filter	HM46670SP
Connections	screw terminals 0.5 1.5 mm <sup>2</sup>
Probe cable lengths	3 m, 5 m, 10 m
Calibration	with HM70, HMI41 with
	11 %RH & 75 %RH buttons or
	with up and down buttons

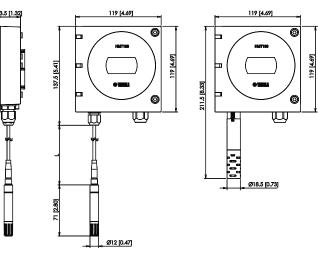
Display option

One line, changing variable or fixed variables when two variables are ordered.

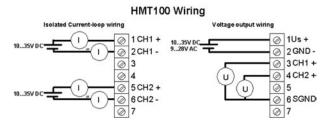
#### **Options and accessories**

Spare probe	HMP100
Accessories	
Radiation shield	DTR502B
Rain shield with installation kit	215109
Installation plate	DRW010712
Duct installation kit	215619
Connection cable for HM70	HMA6070

#### Dimensions



#### Wiring Diagram



Ref. B210472EN-A 2005-06

Œ

HUMICAP\* is a registered trademark of Vaisala. Specifications are subject to change without prior notice. ©Vaisala Oyj